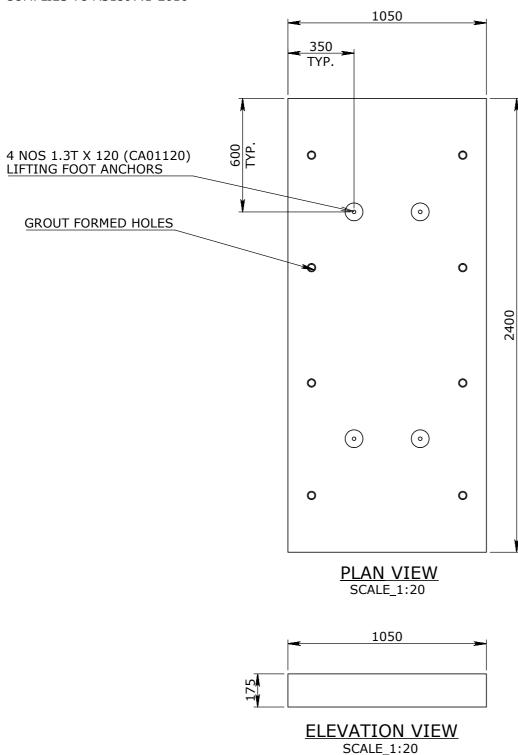


## **CULVERT LINK SLAB NOTES:**

- 1. REFER TO GENERAL TOLERANCES UNO
- 2. ALL LIFTING POINTS TO BE USED WHEN LIFTING
- 3. MINIMUM STRENGTH OF CONCRETE SHALL BE 25MPA AT THE TIME OF LIFTING
- 4. NOMINAL COVER TO REINFORCEMENT 35MM
- REFER TO ANCON LIFTING ARRANGEMENT PLAN
- 6. BOX CULVERTS COMPLIES TO AS1597.1-2010







ISOMETRIC VIEW SCALE\_1:20

END VIEW SCALE\_1:20

TOLERANCE NOTES:

1. CONCRETE TOLERANCES TO BE INCONJUCTION / ACCORDANCE WITH AS3600 - CONCRETE STRUCTURES

2. WHEN A BROOME FINISH IS REQUIRED THE GENERAL TOLERANCE SUPERCEEDS THE FLATNESS TOLERANCE

3. WALL THICKNESS - DIMENSION AS NOTED IS MINIMUM THICKNESS ONLY

4. CONCRETE GRADE - 40MPA UNLESS NOTED OTHERWISE

5. DIMENSIONS ARE NOT INCLUSIVE OF SEALANTS OF JOINTS

6. SURFACE FINISH - CLASS 4 (AS3610.1)

2 Rev. DESCRIPTION **GENERAL TOLERANCES** NOMINAL: UP TO 1000mm

DATE APPROVED BY REVISION CONTROL 1M AND ABOVE ±4mm PER 1M WIDTH 1mm IN 200mm UP TO A MAXIMUM OF 20mm TOLERANCE: IN 1M LENGTH ±5mm

CHK / APPR: RPEQ DOCUMENT #: 1074.19Kg MATERIAL: CONCRETE FIBRE 50MPA

Infrastructure Products Australia

A CRH COMPANY

ENGINEERING & DEVELOPMENT:
91 STRADBROKE STREET 1 REEVES COURT BREAKWATER, VIC 3219 HEATHWOOD, QLD 4110 1800 065 356

DRAFTED DATE:	PART/PRODUCT #	QUOTE #	ORDER #
24/01/2022	TMR LINK SLABS		
DRAFTED BY:	REINFORCEMENT COMPUTATION	PIT #	ITEM TYPE
DPRUSAC		50207197	RCBC LINK SLAB
DATE LAST SAVED:	CLIENT	'	<u>'</u>
28/03/2023	CUBIS SYSTEMS		
LAST SAVED BY:	PROJECT DESC		
ROROZCO	LINK SLAB		
⊕€	LINK SLAB TMR 600-2A 2400mm NOMINAL LENGTH		
DRAWN TO AS 1100	DRAWING #	PAGE SHEET SIZE S	SCALE
DO NOT SCALE FROM SHEET	50207197	1 / 1 A3	1:25